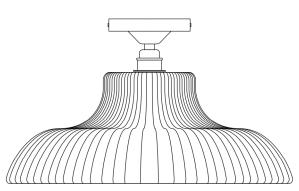


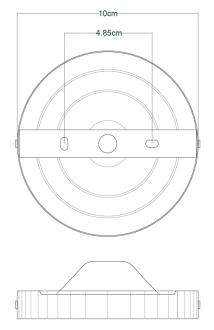
MLCF39ANTBRS Antique Brass





MATERIAL	Brass Glass
HEIGHT	22cm 8.66"
WIDTH DIAMETER	40cm 15.75"
LENGTH PROJECTION	n/a
WEIGHT	2.15KG 4.74lbs
LAMPHOLDER	E27 x 1
MAX WATTAGE	40W x 1
VOLTAGE	220/240v
IP RATING	20
CLASS PROTECTION	I
SHADE	GL089
FLEX BAR CHAIN LENGT	n/a
CABLE TYPE	-

Fixing Bracket MLWB02 | Antique Brass





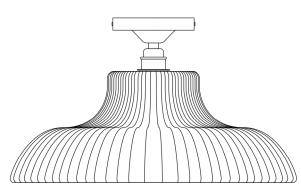
Product Notes





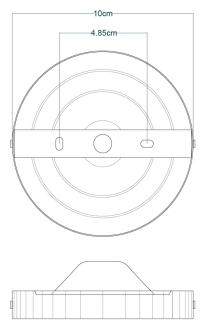
MLCF39ANTSLV Antique Silver





MATERIAL	Brass Glass
HEIGHT	22cm 8.66"
WIDTH DIAMETER	40cm 15.75"
LENGTH PROJECTION	n/a
WEIGHT	2.15KG 4.74lbs
LAMPHOLDER	E27 x 1
MAX WATTAGE	40W x 1
VOLTAGE	220/240v
IP RATING	20
CLASS PROTECTION	1
SHADE	GL089
FLEX BAR CHAIN LENGT	n/a
CABLE TYPE	-

Fixing Bracket MLWB02 | Antique Silver





Product Notes:

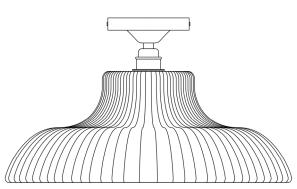




MLCF39POLBRS

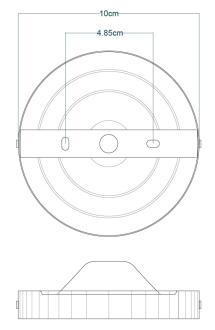
Polished Brass





MATERIAL	Brass Glass
HEIGHT	22cm 8.66"
WIDTH DIAMETER	40cm 15.75"
LENGTH PROJECTION	n/a
WEIGHT	2.15KG 4.74lbs
LAMPHOLDER	E27 x 1
MAX WATTAGE	40W x 1
VOLTAGE	220/240v
IP RATING	20
CLASS PROTECTION	I
SHADE	GL089
FLEX BAR CHAIN LENGT	n/a
CABLE TYPE	-

Fixing Bracket MLWB02 | Polished Brass





Product Notes:

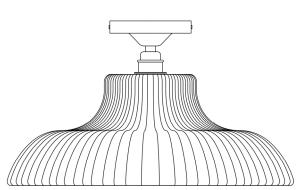




MLCF39POLCHR

Polished Chrome





MATERIAL	Brass Glass
HEIGHT	22cm 8.66"
WIDTH DIAMETER	40cm 15.75"
LENGTH PROJECTION	n/a
WEIGHT	2.15KG 4.74lbs
LAMPHOLDER	E27 x 1
MAX WATTAGE	40W x 1
VOLTAGE	220/240v
IP RATING	20
CLASS PROTECTION	I
SHADE	GL089
FLEX BAR CHAIN LENGT	n/a
CABLE TYPE	-

10cm
4.85cm

Fixing Bracket MLWB02 | Polished Chrome



Product Notes:

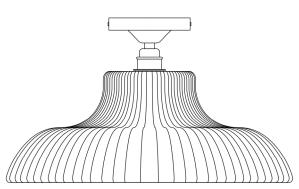




MLCF39POLCOP


Polished Copper





MATERIAL	Brass Copper Glass
HEIGHT	22cm 8.66"
WIDTH DIAMETER	40cm 15.75"
LENGTH PROJECTION	n/a
WEIGHT	2.15KG 4.74lbs
LAMPHOLDER	E27 x 1
MAX WATTAGE	40W x 1
VOLTAGE	220/240v
IP RATING	20
CLASS PROTECTION	I
SHADE	GL089
FLEX BAR CHAIN LENGT	n/a
CABLE TYPE	-

Fixing Bracket MLWB02 | Copper






Product Notes:






MLCF39SATBRS Satin Brass





MATERIAL	Brass Glass
HEIGHT	22cm 8.66"
WIDTH DIAMETER	40cm 15.75"
LENGTH PROJECTION	n/a
WEIGHT	2.15KG 4.74lbs
LAMPHOLDER	E27 x 1
MAX WATTAGE	40W x 1
VOLTAGE	220/240v
IP RATING	20
CLASS PROTECTION	I
SHADE	GL089
FLEX BAR CHAIN LENGT	n/a
CABLE TYPE	-

Fixing Bracket MLWB02 | Satin Brass





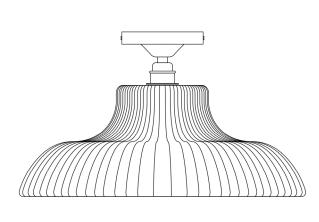
Product Notes:



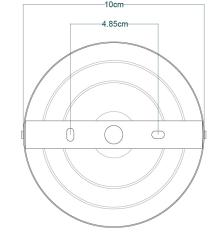


MLCF39SATCHR Satin Chrome





MATERIAL	Brass Glass
HEIGHT	22cm 8.66"
WIDTH DIAMETER	40cm 15.75"
LENGTH PROJECTION	n/a
WEIGHT	2.15KG 4.74lbs
LAMPHOLDER	E27 x 1
MAX WATTAGE	40W x 1
VOLTAGE	220/240v
IP RATING	20
CLASS PROTECTION	I
SHADE	GL089
FLEX BAR CHAIN LENGT	n/a
CABLE TYPE	-



Fixing Bracket MLWB02 | Satin Chrome





Product Notes:

